

#### Ultimate Outswing French Door 2 1/4inch Arch Top

#### Contents

#### Replacement Parts

Specifications and technical data are subject to change without notice.

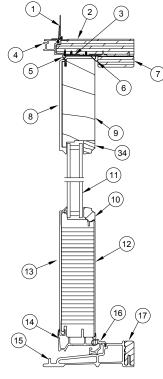
Numbers listed in ( ) parentheses are metric equivalents in millimeters rounded to the nearest whole number.

Suggested fasteners are not included and must be ordered separately.

Illustrations are not to scale.

Product History	2
Part Identification	
Installation Accessories	4
Traditional Handle	5
Contemporary Handle	
Handle - Keyed Cylinder	
Handle Set - Discontinued Limited Availability (LA)	16
Hinge Handing Location	
Hinges	
Locking Hardware	
Lock Status Sensor Parts	
Miscellaneous Parts	
Miscellaneous Parts - Discontinued Limited Availability (LA)	
Miscellaneous Parts - Discontinued No Longer Available (NA)	
Vinyl Parts	
Wood Parts	
Wood Parts - Discontinued Limited Availability (LA)	
Weather Strip	
Weather Strip - Discontinued Limited Availability (LA)	
Weather Strip - Discontinued No Longer Available (NA)	
Panel Replacement	

Produced	Unit Type	Features and Changes
2005	Ultimate Outswing French Door 2 1/4inch Arch Top	05/31/2005: 2 1/4inch Panel IZ3 doors introduced. Units feature multi-point lock, LVL stiles and rails, and 4 1/" x 4 1/2" ball bearing hinges. 09/06/2005: Introduced 2 1/4inch Panel door for IZ4.
2006	Ultimate Outswing French Door 2 1/4inch Arch Top	11/20/2006: Introduced the 2 1/4inch door as a standard residential product.
2007	Ultimate Outswing French Door 2 1/4inch Arch Top	02/20/07: Introduced raised and flat panels as a standard option.
2008	Ultimate Outswing French Door 2 1/4inch Arch Top	07/28/2008: Mixed grain Douglas fir is now a standard option.
2009	Ultimate Outswing French Door 2 1/4inch Arch Top	03/23/2009: Added LoĒ3-366 as a standard option for all products. Added Cedro Macho as a standard option for all Ultimate products. 03/30/2009: Implemented design changes to the 2 1/4inch Outswing. Changes include new panel sweep, dust blocks, IZ3/IZ4 wood bead and shoot bolt reinforcement.
2010	Ultimate Outswing French Door 2 1/4inch Arch Top	02/22/2010: Added Dark Bronze hardware finish to doors.
2011	Ultimate Outswing French Door 2 1/4inch Arch Top	04/25/2011: Added LoĒ-180 as a standard option for all products. White painted interior finish option introduced for all products.
2012	Ultimate Outswing French Door 2 1/4inch Arch Top	07/30/2012: Adjustable Hinge became standard. 10/29/2012: Interior Square Sticking/Glazing Bead option introduced. 12/17/2012: Introduced Clear Interior Finish option on all products.
2013	Ultimate Outswing French Door 2 1/4inch Arch Top	04/29/2013: Introduced interior stain options. Stain colors are Wheat, Honey, Leather, Hazelnut, Cabernet and Espresso. 12/16/2013: Interior Shades option introduced.
2014	Ultimate Outswing French Door 2 1/4inch Arch Top	02/24/2014: Introduced two Pearlescent colors (Bright Silver and Copper) and discontinued colors (Sherwood Green and Cobalt Blue) to the Ulti- mate Doors. Removed screen information and added new chapter for screen to manual. 04/28/2014: Added the Contemporary Panel and Contemporary Handle options. 06/23/2014: Added PVD color options for the Contemporary Handle; Oil Rubbed Bronze PVD and Satin Nickel PVD are now available. 08/25/2014: Panel drip and screws (A2408) will now match standard color. Screws for custom color will be stainless steel.
2015	Ultimate Outswing French Door 2 1/4inch Arch Top	06/06/2015: Replace the current sweep profiles for the Outswing doors. V1713 and V1657 are replaced with V2416 and V2427. The A2408 Panel Drip is no longer needed with this new sweep design.
2016	Ultimate Outswing French Door 2 1/4inch Arch Top	10/31/2016: Discontinued the wood species Cedro Macho for all products.
2017	Ultimate Outswing French Door 2 1/4inch Arch Top	12/18/2017: Added availability of Lock Status Sensor.
2023	Ultimate Outswing French Door 2 1/4inch Arch Top	10/30/2023: An ERS coating became available as a standard option for current Triple Pane offerings. See Product Bulletin 904 for more details.

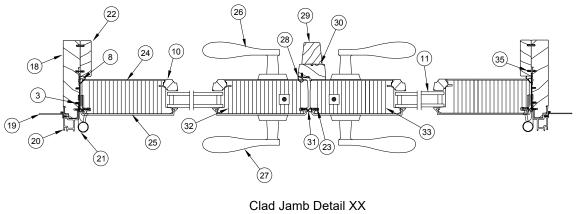


Head Jamb and Sill Detail

NOTE: Also available in IZ3 and IZ4 glazing

- 1. Nailing Fin/Drip Cap
- 2. Head Jamb
- 3. Frame Weather Strip, V1707
- 4. Head Jamb Cladding
- 5. Stile Weather Strip, V020
- 6. Bulb Weather Strip, V1733
- 7. Head Jamb Stop, W9951
- 8. Top Rail Cladding
- 9. Top Rail
- 10. Glazing Bead, W9949
- 11. Insulated Glass
- 12. Bottom Rail
- 13. Bottom Rail Cladding
- 14. Sweep, V2416
- 15. Sill
- 16. Sill Weather Strip, V1659
- 17. Sill Liner, W2528
- 18. Jamb


- 19. Nailing Fin
- 20. Jamb Cladding
- 21. Adjustable Hinge
- 22. Jamb Stop, W9951
- 23. Inactive Panel Weather Strip, V1706
- 24. Stile
- 25. Stile Cladding
- 26. Interior Handle
- 27. Exterior Handle
- 28. Astragal Weather Strip, V796
- 29. Astragal, W8775
- 30. Astragal Base, W1455
- 31. Stile Weather Strip, V020
- 32. Active Panel Locking Stile
- 33. Inactive Panel Locking Stile
- 34. Radiused Glazing Bead
- 35. Connecting Barb, V803



L- RT2

Part Identification

#### **Construction Handle**



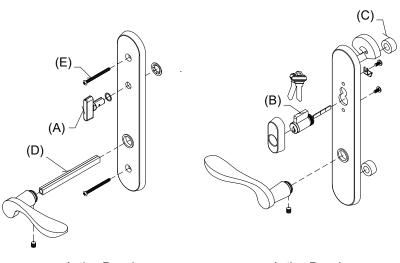
#### Handle Assembly, Active, Keyed

Mortise Lock and Multi-Point Lock Systems (Schlage "C" Keyway)

#### Includes:

- 1 Interior lever with spindle, escutcheon plate and hardware
- 1 Exterior lever with escutcheon plate and hardware
- 1 Thumb turn with hardware (A)
- 1 Keyed cylinder with housing and hardware, includes 2 keys (B)
- 1 Exterior escutcheon plate gasket
- 2 Lug Seal (C)
- 1 Two piece spindle, 5.06" w/2 1/4" panel (D)
- 2 #10-32 x 2 5/8" Phillips oval head machine screws (w/2 1/4" Panel) (E)

Handle Assembly - 2 1/4" Panel		
Color	PN	
Satin Taupe	21448114	
Antique Brass	21448116	
White	21448119	
Satin Chrome	21448112	
Oil Rubbed Bronze	21448111	
Oil Rubbed Bronze PVD	21448118	
Brass PVD	21448160	
Satin Nickel PVD	21448110	
Dark Bronze	21448120	
Polished Chrome	21448117	
Matte Black	21448131	



Active Panel Interior Active Panel Exterior

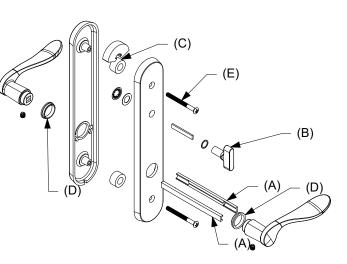
#### Handle Assembly, Active, Non-Keyed

Mortise Lock and Multi-Point Lock Systems (Schlage "C" Keyway)

#### Includes:

- 2 Levers
- 2 Lever bushings (D)
- 2 Lug seals (C)
- 1 Interior escutcheon
- 1 Exterior escutcheon
- 1 Thumb turn with actuator/tail piece (B)
- 1 Two piece spindle, 5.06" w/2 1/4" panel (A)
- 2  $#10-32 \times 25/8"$  Phillips oval head machine screws (w/2 1/4" Panel) (E)
- 2 Set screws
- 1 Allen wrench
- 1 Installation instruction

Handle Assembly - 2 1/4" Panel		
Color	PN	
Satin Taupe	21448174	
Antique Brass	21448180	
White	21448176	
Satin Chrome	21448173	
Oil Rubbed Bronze	21448172	
Oil Rubbed Bronze PVD	21448170	
Brass PVD	21448177	
Satin Nickel PVD	21448181	
Dark Bronze	21448178	
Polished Chrome	21448175	
Matte Black	21448179	



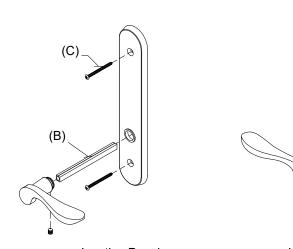
# **Traditional Handle**

#### Handle Assembly, Inactive/Dummy

#### Includes:

- 1 Interior lever with spindle, escutcheon plate and hardware
- 1 Exterior lever with escutcheon plate and hardware
- 1 Exterior escutcheon plate gasket
- 1 Exterior escutcheon plate
- 2 Lug seals (A)
- 1 Two piece spindle, 5.06" (w/2 1/4" panel) (B)
- 2 #10-32 x 2 5/8" Phillips oval head machine screws (w/2 1/4" Panel) (C)

Handle Assembly - 2 1/4" Panel		
PN		
21448151		
21448147		
21448150		
21448153		
21448154		
21448145		
21448161		
21448133		
21448162		
21448148		
21448163		



Inactive Panel Interior Inactive Panel Exterior

0

6

(A)

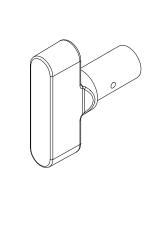
#### Thumb Turn, Traditional

For Keyed Handle

#### Includes:

Thumb Turn Washer Thumb Turn Push Nut

No Tail Piece/Actuator (for keyed handle)		
Color	PN	
Antique Brass	10148483	
Satin Chrome	10148482	
Oil Rubbed Bronze	10148481	
Oil Rubbed Bronze PVD	10148485	
Polished Chrome	10148488	
Brass PVD	10148484	
Satin Nickel PVD	10148487	
Satin Taupe	10148486	
Dark Bronze	10148479	
White	10148489	
Matte Black	10148480	



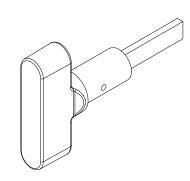
#### Thumb Turn, Traditional with Actuator/Tail Piece

For Non-Keyed Handle

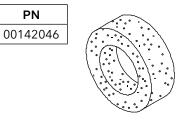
#### Includes:

Actuator/Tailpiece Thumb Turn Washer Thumb Turn Push Nut

With Tail Piece/Actuator (for non-keyed handle)		
Color	PN	
Antique Brass	10148495	
Satin Chrome	10148494	
Oil Rubbed Bronze	10148493	
Oil Rubbed Bronze PVD	10148497	
Polished Chrome	10148500	
Brass PVD	10148496	
Satin Nickel PVD	10148499	
Satin Taupe	10148498	
Dark Bronze	10148491	
White	10148501	
Matte Black	10148492	

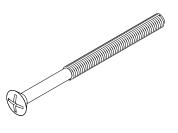


#### Lug Seals



#### #10-32 x 2 5/8" Phillips Oval Head Machine Screw

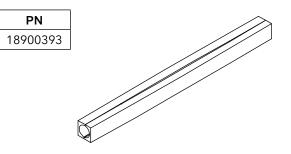
Color	PN
Satin Taupe	11800237
Antique Brass	11800234
Satin Chrome	11800233
Polished Chrome	11800239
White	11800240
Oil Rubbed Bronze	11800232
Oil Rubbed Bronze PVD	11800236
Brass PVD	11800235
Satin Nickel PVD	11800238
Dark Bronze	11800231
Matte Black	11800179



#### 3/4" Spindle Extension Kit (Ashland and Truth)

#### Includes:

- 1 2-piece spindle, 5 1/16"
- 2 Set screws



#### Lever Bushing, Swinging Handle Set, Traditional

Color	PN	<i>M</i>
Clear	02062201	
Gray	10148448	
Gold	10148447	
Natural	02062202	
Black	10148020	
		•

10

#### Contemporary Handle, Exterior, Active, Keyed

#### Includes:

- 1 Handle
- 1 Exterior escutcheon with bushing
- 1 Keyed cylinder, includes 2 keys
- 2 Lug seals
- 1 Spring cartridge
- 1 Set screw
- 1 Installation instruction
- 1 Hex wrench

LH Outswing Panel uses RH PN RH Outswing Panel uses LH PN		
Color	LH PN	RH PN
Matte Black	11870120	11870112
Satin Nickel PVD	11870122	11870114
Oil Rubbed Bronze PVD	11870124	11870116
Dark Bronze	11870126	11870118

### °. F 6 6

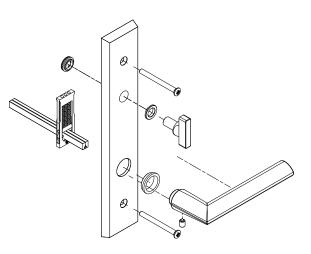
LH shown

#### Contemporary Handle, Interior, Active, Keyed

#### Includes:

- 1 Handle
- 1 Interior escutcheon with bushings
- 1 Spring cartridge
- 1 Thumb turn
- 2 Machine screws, 2 1/4" Doors
- 2 Machine screws, 1 3/4" Doors
- 1 Split spindle, 2 1/4" Doors
- 1 Split spindle, 1 3/4" Doors
- 1 Set screw
- 1 Installation instruction
- 1 Hex wrench

LH Outswing Panel uses LH PN RH Outswing Panel uses RH PN		
Color	LH PN	RH PN
Matte Black	11870104	11870097
Satin Nickel PVD	11870106	11870098
Oil Rubbed Bronze PVD	11870108	11870100
Dark Bronze	11870110	11870102



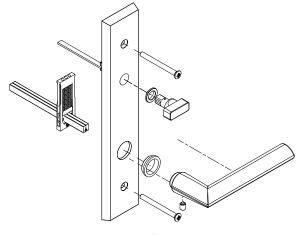
**RH** shown

#### Contemporary Handle, Interior, Active, Non-Keyed

#### Includes:

- 1 Handle
- 1 Interior escutcheon with bushings
- 1 Spring cartridge
- 1 Thumb turn
- 2 Machine screws, 2 1/4" Doors
- 2 Machine screws, 1 3/4" Doors
- 1 Split spindle, 2 1/4" Doors
- 1 Split spindle, 1 3/4" Doors
- 1 Set screw
- 1 Installation instruction
- 1 Hex wrench

LH Outswing Panel uses LH PN RH Outswing Panel uses RH PN		
Color	LH PN	RH PN
Matte Black	11870136	11870128
Satin Nickel PVD	11870138	11870130
Oil Rubbed Bronze PVD	11870139	11870132
Dark Bronze	11870143	11870133



RH shown

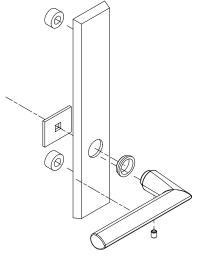
#### 2023-03-01

#### Contemporary Handle, Exterior, Non-Keyed, Inactive/Dummy

#### Includes:

- 1 Handle
- 1 Exterior escutcheon with bushings
- 2 Lug seals
- 1 Fixing plate
- 1 Set screw
- 1 Installation instruction
- 1 Hex wrench

LH Outswing Panel uses RH PN RH Outswing Panel uses LH PN				
Color	LH PN	RH PN		
Matte Black	11870153	11870145		
Satin Nickel PVD	11870154	11870146		
Oil Rubbed Bronze PVD	11870156	11870148		
Dark Bronze	11870158	11870149		



LH shown

#### Contemporary Handle, Interior, Inactive/Dummy

1 - Set screw

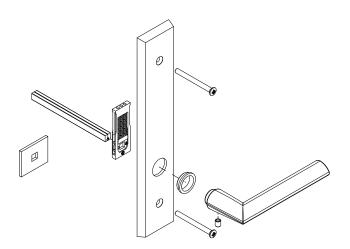
1 - Hex wrench

1 - Installation instruction

#### Includes:

- 1 Handle
- 1 Escutcheon with bushing
- 1 Dummy fixing plate
- 1 Spring cartridge
- 2 Machine screws, 2 1/4" Doors
- 2 Machine screws, 1 3/4" Doors
- 1 Split spindle, 2 1/4" Doors
- 1 Split spindle, 1 3/4" Doors

LH Outswing Panel uses LH PN RH Outswing Panel uses RH PN				
Color	LH PN	RH PN		
Matte Black	11870169	11870160		
Satin Nickel PVD	11870171	11870162		
Oil Rubbed Bronze PVD	11870172	11870164		
Dark Bronze	11870174	11870166		



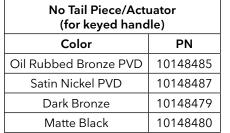
RH shown

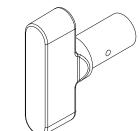
#### Thumb Turn, Contemporary

For Keyed Handle

#### Includes:

Thumb Turn Washer Thumb Turn Push Nut





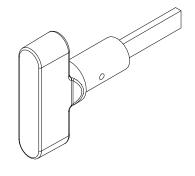
#### Thumb Turn, Contemporary with Actuator/Tail Piece

For Non-Keyed Handle

#### Includes:

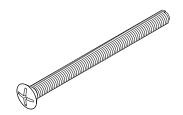
Actuator/Tailpiece Thumb Turn Washer Thumb Turn Push Nut

With Tail Piece/Actuator (for non-keyed handle)			
Color	PN		
Oil Rubbed Bronze PVD	10148497		
Satin Nickel PVD	10148499		
Dark Bronze	10148491		
Matte Black	10148492		



#### M5 x 65mm Phillips Oval Head Machine Screw

Color	PN
Oil Rubbed Bronze PVD	10148456
Satin Nickel PVD	10148457
Dark Bronze	10148455
Matte Black	11800694



#### 3/4" Handle Extension

Color	PN
Oil Rubbed Bronze PVD	10148421
Satin Nickel PVD	10148422
Dark Bronze	10148420
Matte Black	10148445

#### Spindle Kit

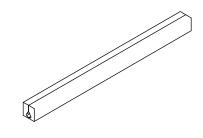
#### Includes:

1 - 2 pc. Spindle

2 - Set screws

NOTE: Longer length spindles are intended for use with the 3/4" Handle Extension.

2 1/4" Panels		
Length	PN	
5 1/8"	10148458	
5 29/32"	10148459	



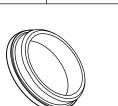
#### Spring Cartridge



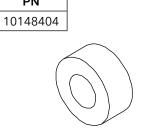


#### Lever Bushing, Contemporary

## Color PN Gray 10148448 Natural 02062202 Black 10148020



#### Gasket Post, Lug Seal





#### PN 10148405



#### Keyed Cylinder, Lock

(Schlage "C" Keyway) For service replacement only.

#### Includes:


2 - Keys

NOTE: For Keyed Alike orders, use program C87P2

Polished Chrome, White, Satin Nickel PVD, Matte Black use Chrome Face

Satin Taupe, Antique Brass, Satin Chrome, Oil Rubbed Bronze, Oil Rubbed Bronze PVD, Brass PVD, Dark Bronze use Brass Face

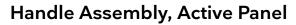
Color	PN
Brass Face	10830212
Chrome Face	10830209



# Handle Set -Discontinued Limited Availability (LA)

Color

Satin Taupe

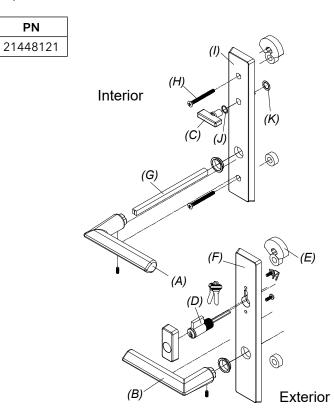


#### Includes:

- 1 Interior lever with spindle, escutcheon plate and hardware (A)
- 1 Exterior lever with escutcheon plate and hardware (B)
- 1 Thumb turn with hardware (C)
- 1 Keyed cylinder with housing and hardware, includes 2 keys (D)
- 1 Exterior escutcheon plate gasket (E)
- 1 Exterior escutcheon plate (F)
- 1 Two piece spindle (G)
- 2 M5 x 65mm Phillips oval head machine screws(H)
- 1 Interior escutcheon plate (I)

ΡN

- 1 Thumb turn washer (J)
- 1 Thumb turn push nut (K)

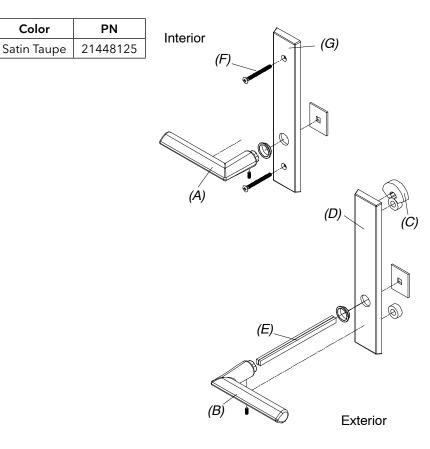


#### Handle Assembly, Inactive

#### Includes:

Color

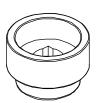
- 1 Interior lever with spindle, escutcheon plate and hardware (A)
- 1 Exterior lever with escutcheon plate and hardware (B)
- 1 Exterior escutcheon plate gasket (C)
- 1 Exterior escutcheon plate (D)
- 1 Two piece spindle (E)
- 2 M5 x 65mm Phillips oval head machine screws (F)
- 1 Interior escutcheon plate (G)



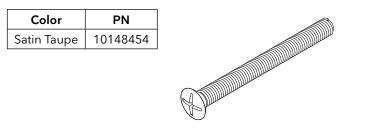
#### 3/4" Handle Extension

Requires 3/4" Spindle Extension

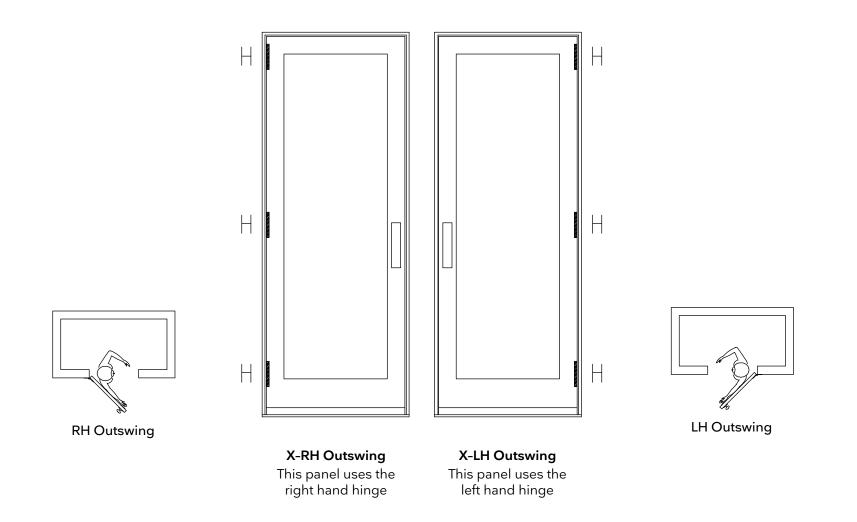
## ColorPNSatin Taupe10148419



#### M5 x 65mm Phillips Oval Head Machine Screw







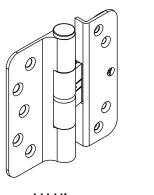
#### Hinge Kit, Adjustable

#### Includes:

- 1 Adjustable hinge
- 1 #10 x 2 1/2" Phillips flat head wood screws (jamb)
- 5 #10 x 3/4" Phillips flat head wood screws (jamb, stationary stile)
- 4 #8 x 1 1/2" Phillips flat head wood screws (panel)

NOTE: Hinge part number includes the color matched screws, If you need to order the screws separately, they are listed below.

Adjustable Hinge Package - C	Matching		
Hinge Color	LH PN	RH PN	Screw Color
Satin Taupe (TP)	02101216	02101227	TP
Goldtone (GT)	02101213	02101224	GT
Silver Frost (SF)	02101218	02101229	Stainless Steel
Dark Bronze (DKBZ)	02101217	02101228	DKBZ
Antique Brass (AB)	02101210	02101221	DKBZ
White (WH)	02101214	02101225	WH
Satin Chrome (SC)	02101212	02101223	Stainless Steel
Oil Rubbed Bronze (ORBZ)	02101219	02101230	DKBZ
Oil Rubbed Bronze PVD (ORBZ)	02101211	02101222	DKBZ
Brass PVD (BS)	02101215	02101226	BS PVD
Satin Nickel (SN) PVD	02101220	02101231	Stainless Steel
Polished Chrome (PC)	02101234	02101235	Stainless Steel
Matte Black (MBK)	02101236	02101237	MBK



LH Hinge

**RH Hinge** 

 $\mathcal{O}$ 

0

 $\mathcal{O}$ 

 $\mathcal{O}$ 

Ø

0'

٢

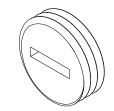
 $\mathcal{O}$ 

Ø

Individual Saraw Description	Color and Part Number							
Individual Screw Description	TP	GT	WH	DKBZ	BS PVD	Stainless Steel	Chrome	MBK
#8 x 1 1/2" Phillips flat head wood screws (panel). 4 - per hinge.	11865177	11865172	11865173	02058013	11865176	11865175		11865178
#10 x 3/4" Phillips flat head wood screws (jamb) (stationary stile). 5 -per hinge.	11800674	11800670	11800671	11800669	11800673		11800672	11800677
#10 x 2 1/2" Phillips flat head wood screws (jamb). 1 - per hinge.								
NOTE: Part numbers for these screws are sold in packages of 4 screws and includes 1 - 5/32" Allen wrench. (Long Hinge Screw Package)	11800653	11800632	11800637	11800644	10148185	11800639		11800696

#### Adjustment Cover, Adjustable Hinge





#### Hinge 4 1/2" x 4 1/2" Ball Bearing

#### Includes:

1 - Hinge

6 - #12 x 1" Phillips flat head wood screws

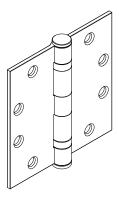
2 - #12 x 2 1/2" Phillips flat head screws

NOTE: Hinge part number includes the color matched screws, If you need to order the screws separately, they are listed below.

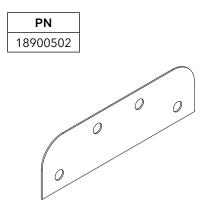
Hinge Color	PN		
Stainless Steel	02100162		
Satin Chrome/Brass	02101166		
Bronze/Brass	02101167		
Brass	02101165		
Steel hinge available for Inswing Doors only			
Satin Chrome/Steel	02101163		
Bronze/Steel	02101164		

Screw Description	Color	PN
#12 x 1" Phillips flat head wood screws	Stainless Steel	02056069
	Dark Bronze	02056010
	Brass	02056068
#12 x 2 1/2" Phillips flat head screws	Stainless Steel	02010311
	Dark Bronze	02056067
	Brass	02010310

Hinge Color	Screw Color	
Stainless Steel		SC = US26D
Satin Chrome/Steel	Stainless Steel	SC = 0526D
		BZ = US10A
Satin Chrome/Brass		BS = US3
Bronze/Steel		
Вискада (Виска	Dark Bronze	SS = US32D
Bronze/Brass		
Brass	Brass	



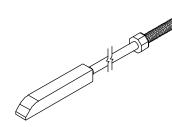
#### 4 1/2" x 4 1/2" Hinge Shim



Hinges

#### Locking Rod Assembly, Top Multi-Point Lock

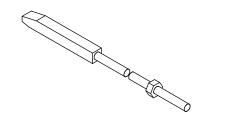
Height	Top Locking Rod Length	Color	PN
CN 8-0 ht	51 7/16"	Stainless Steel	05700179
CN 10-0 ht	75 7/16"	Stamless Steel	05700196



#### Locking Rod Assembly, Bottom Multi-Point Lock

Solid stainless steel rod with 1/4"-20 threads

Bottom Locking Rod Length	Color	PN
34 3/4"	Stainless Steel	10815179



#### Strike Plate, Sill/Head Jamb

NOTE: Used at Head Jamb






#### #10 x 3" Phillips Flat Head Screws

For Strike Plate, Sill/Head Jamb

Color	PN
Stainless Steel	02056011



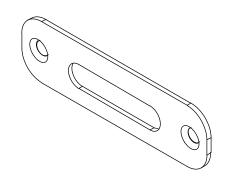
#### **Head Strike**

RT2 one wide

#### Includes:

- 1 Strike
- 2 #10 x 3" Phillips flat head screws





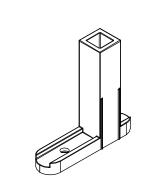
#### Shoot Bolt Guide

#### Includes:

ΡN

10815199

1 - Shoot bolt guide 1- #8 x 1 1/2" Phillips pan head wood screw

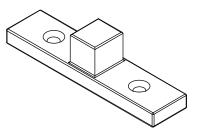


#### Sill Bolt, Stationary Panel

#### Includes:

2- #8 x 3" Phillips flat head wood screw

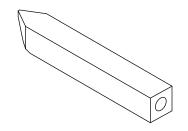
Color	PN
Zinc Die Cast	11101856



#### Shoot Bolt, Beveled

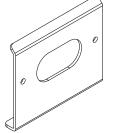
RT2 one wide





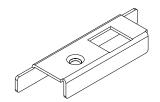
#### Sill Strike Backer Plate





#### **Stile End Plate**

Handing	PN
LH	10148008
RH	10148007



#### Header Reinforcement Bracket

Color	PN
Stainless Steel	11100249

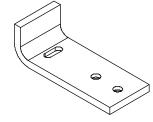
Suggested Fastener		
Description	Color	PN
#8 x 1" Phillips flat head screw	Stainless Steel	11800645

#### Shoot Bolt Assembly, IZ4

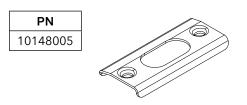
#### Includes:

- 1 Spacer
- 1 Hex nut
- 1 Shoot bolt
- 1 Lock rod





#### Sill Strike, IZ3



#### Pkg, Panel Strike Plate

Mortise Lock or Multi-Point Lock

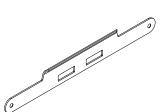
#### Includes:

1 - Panel strike plate, Stainless Steel (05700049), Antique Brass (05700044), Oil Rubbed Bronze PVD (05700117) and Brass PVD (10148176)

2 - #8-18 x 1" Type AB, Full thread, Phillips flat head screws, Stainless Steel (11800645) and Dark Bronze (11800652)

Note: Dark Bronze screws are used with Antique Brass and Oil Rubbed Bronze PVD

Color	PN
Stainless Steel	05700312
Antique Brass	05700313
Oil Rubbed Bronze PVD	05700314
Brass PVD	10148183



#### **Cover Plate**

Active Mortise Lock or Multi-Point Lock

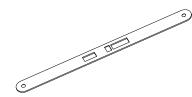
#### Includes:

1 - Cover plate

2 - #8 x 1" Brass Phillips flat head wood screws

Note: Dark Bronze screws are used with Antique Brass and Oil Rubbed Bronze PVD

Color	PN
Stainless Steel	05700306
Antique Brass	05700307
Oil Rubbed Bronze PVD	05700308
Brass PVD	10148179



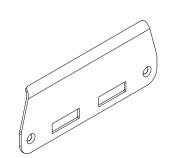
Mortise Lock or Multi-Point Lock

#### Includes:

1 - Jamb strike plate

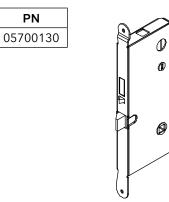
2 - #8 x 1" Brass Phillips flat head wood screws

Color	PN
Stainless Steel	05700309
Antique Brass	05700310
Oil Rubbed Bronze PVD	05700311
Brass PVD	10148182



#### Mortise Lock, Active Multi-Point Lock

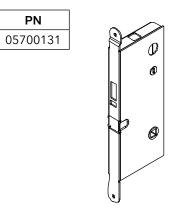
(Latch, dead bolt and head/foot shoot bolts)



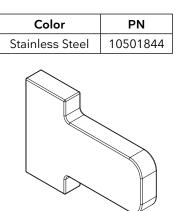
ΡN



(Head/foot shoot bolts)

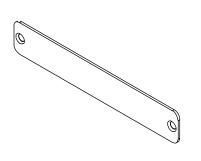


#### Tailpiece, Non-keyed, Button Switch



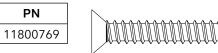
#### **Cover, Transmitter**

Color	PN
Brushed Stainless Steel	10501822



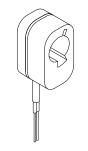
#### #8-18 x 1" Type AB, Full Thread

Used for Transmitter Cover Need quantity of 2 for each part



#### Micro Switch Assembly

Color	PN
Black	10501824



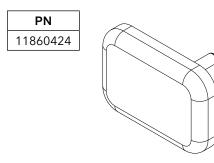
#### Lock Rod, Transmitter Recess, Shoot Bolt at Sill

Color	LH PN	RH PN
Brushed Stainless Steel	10501839	10501842



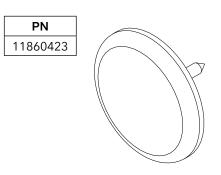
# **Miscellaneous** Parts

#### Head Jamb Spacer Tack, Stationary Panel



#### Jamb Spacer Tack, Stationary Panel

3/4" Diameter Head

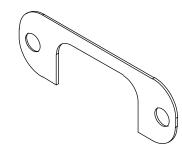


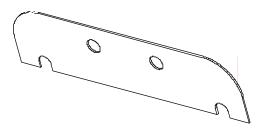
#### Shim, Head Jamb Strike

#### Usage dates:

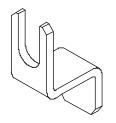
Prior to 8/31/2009



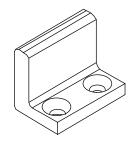




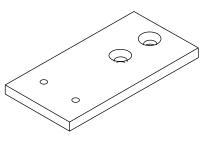
**4 1/2" x 4 1/2" Hinge Shim Ultimate Frame** No longer available. Use current part.



Stop Clip with Screws No longer available.



Header Reinforcement Bracket No longer available. Use current part. Usage dates: Prior to 8/31/2009

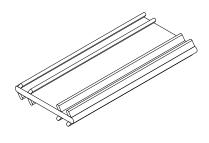


Header Reinforcement Plate, IZ4 No longer available. Use current part. Usage dates: Prior to 8/31/2009

#### **Connecting Barb**

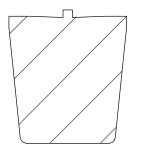
V803 NOTE: Color may vary depending on current stock.

Length	PN
Specify Length L/F	15812999

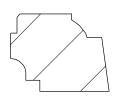


#### When ordering replacement parts, specify:

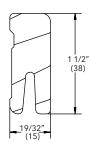
- 1. Profile number;
- 2. Rough opening;
- 3. Length;
- 4. Handing;
- 5. Finish (where applicable),



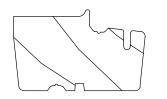
Mull Casing, W8775



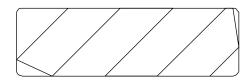
Glazing Cap, W9949



Sill Liner (Oak), Outswing, W2528



First Mull Casing and Astragal, W1455

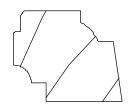


Radius (RT2) Head Jamb Part Stop, Outswing, W9951

Radius (RT6) Head Jamb Part Stop, Outswing, W9983

#### When ordering replacement parts, specify:

- 1. Profile number;
- 2. Rough opening;
- 3. Length;
- 4. Handing;
- 5. Finish (where applicable),

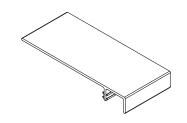


Glazing Cap, W4019

#### Weather Strip, Frame

V1707

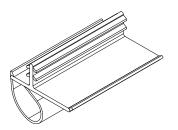
Length	Color	PN
120"	Beige	11191299
	Black	11191399



#### Offset Bulb Weather Strip, Parting Stop, Frame, Mull Casing, Transom and Astragal

V796

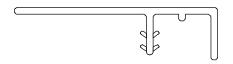
Length	Color	PN
75 43/64"	Beige	15170866
	Black	15170867
104 7/8"	Beige	15170090
	Black	15170091
115 41/64"	Beige	15170810
	Black	15170811
189 11/16"	Beige	15173298
	Black	15173398



Weather Strip, Frame

V1732

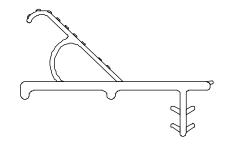
Length	Color	PN
150"	Beige	11191499
	Black	11191599



#### Weather Strip, Frame

V1733

Length	Color	PN
151"	Beige	11191699
	Black	11191799



## Weather Strip

1 3/8" x 3/8" x 1/2"

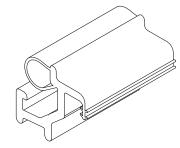
Color	PN
Gray	15600010
Beige	15600011



#### Weather Strip, Sill


V1659

Length	Beige PN	Black PN
35 17/64"	11197030	11197130
41 17/64"	11197036	N/A
70 29/64"	11197060	11197160
82 29/64"	11197070	11197170
150"	11197099	11197199



#### Dust Block, Astragal or Panel

1 3/8" x 1/4" x 1/2"



#### Weather Strip, Stile V020

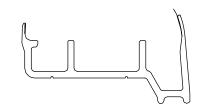
Length	Beige PN	Black PN
79 9/16"	11197968	N/A
92 15/16"	11197982	N/A
150"	11197999	11197998



## Weather Strip

V2416

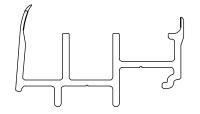
Length	Beige PN	Black PN
70 1/2"	11181870	11181871



#### Sweep, Stationary Panel

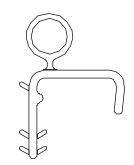
V2427

Length	Beige PN	Black PN
70 1/2"	11181798	11181799



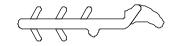
#### Weather Strip, Panel Cover V018

Length	Beige PN	Black PN
150"	11198799	11198999



#### Weather Strip, Inactive Panel V1706

Length	Beige PN	Black PN
121"	15618199	15618299



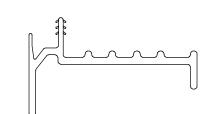
# Weather Strip - Discontinued Limited Availability (LA)

V1713

#### Usage dates:

Pre 6-03-2015

CN	Beige PN	Black PN
2/6	11181126	11181226
3/0	11181130	11181230
3/6	11181136	11181236



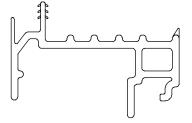
#### Sweep, Stationary Panel

V1657

#### Usage dates:

Pre 06-03-2015

Length	Beige PN	Black PN
150"	11181399	11181499



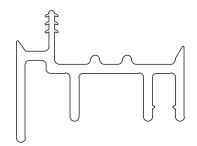
#### Sweep, Active and Inactive Panel

V779

#### Usage dates:

Pre 3-30-2009

CN	Beige PN	Black PN
2/0	11197420	N/A
2/6	11197426	N/A
2/8	11197428	N/A
3/0	11197430	N/A
3/6	11197436	11197437

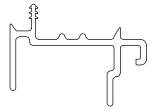


#### Sweep, Stationary Panel

#### Usage dates:

Pre 3-30-2009

CN/Length	Beige PN	Black PN
3/0	11197330	11197331
3/6	11197336	N/A
150"	11197399	11197398



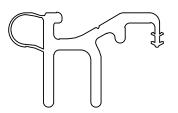
#### Weather Strip, Sill

V776

#### Usage dates:

Pre 3-30-2009

Length	Color	PN
87 11/16"	Beige	11197276
164 7/8"	Beige	11197296
164 7/8"	Black	11197297





Weather Strip, Frame, V1304 No longer available. Usage dates: Pre 3-30-2009

# Panel Replacement

NOTE: Weather strip is included with all panels (where applicable).

- 1. OM of panel (NOTE: OM of panel does not include astragal, mull casing or sweep);
- 2. Active, Inactive or Stationary;
  - a. Active comes prepped for multi-point mortise lock and standard Marvin handle set. If Marvin Architectural Hardware prep is needed, specify brand.
  - b. Inactive comes prepped for multi-point lock and standard Marvin handle-set. If Marvin Architectural Hardware prep is needed, specify brand.
  - c. Stationary specify configuration and astragal or mull casing (if applicable).
  - d. Panel style
- 3. Handing;
- 4. Glazing;
- 5. Finish;
- 6. Glazing bead profile
  - a. bevel
  - b. square.
  - Active panels include panel sweep and multi-point mortise lock system.
  - Inactive panels include sweep, astragal, and multi-point lock system.
  - Stationary 1 wide panels include panel sweep.

